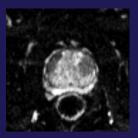


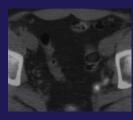
Masterclass in Imaging of **Prostate Cancer**

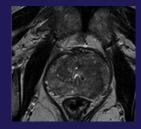
Thursday 21st January 2016 or Friday 22nd January 2016

Euston House, 24 Eversholt Street, London, NW1 1AD

Opposite Euston Station







asterclass in Imaging of Prostate Cancer is a oneday teaching course in the highly commended ICIS interactive series, which will review PI-RADS interpretative guidelines for multiparametric prostate MRI for disease detection. The roles for multiparametric prostate MRI in the management of low- to high-risk prostate cancer will be highlighted.

The course is limited to 40 participants, split between two parallel workshops running concurrently. Each of the four 1.5 hour sessions will commence with a short lecture followed by mentored review of carefully selected cases on individual workstations. A comprehensive workbook is provided to enhance learning.

The faculty comprises four experts in prostate imaging who will each focus on a particular aspect to provide practical and relevant information on prostate imaging. This includes the use of multiparametric MRI for diagnosis and characterisation of prostate cancer, active surveillance for low-risk disease, imaging in intermediate/high-risk disease, and the new PIRADS interpretative guidelines.

This course has been awarded 6 CPD points by the Royal College of Radiologists. A certificate of attendance will be given to all participants.

We gratefully acknowledge the support of Guerbet and MeVis for this course.

Course Organisers

Prof. Anwar Padhani, Prof. Heinz-Peter Schlemmer

Faculty

Dr. Jurgen Futterer (Nijmegen), Prof. Anwar Padhani (London), Dr. Giuseppe Petralia (Milan), Prof. Heinz-Peter Schlemmer (Heidelberg)

Series Organiser

Prof. Dow-Mu Koh

1

Ourse Programme

08:45	Registration
09:10	Welcome
09:20	Session 1
	Room A: Diagnosis and characterisation using mpMRI* Room B: PIRADS interpretation: How to do it
10:50	Break
11:10	Session 2
	Room A: PIRADS interpretation: How to do it
	Room B: Diagnosis and characterisation using mpMRI*
12:40	Lunch
13:40	Session 3
	Room A: mpMRI in active surveillance
	Room B: mpMRI in intermediate & high risk disease
15:10	Break
15:30	Session 4
	Room A: mpMRI in intermediate & high risk disease
	Room B: mpMRI in active surveillance
17:00	Close
	* mpMRI = multiparametric MRI

Important information

Reservations will only be confirmed on receipt of the fully completed booking form and full payment. A confirmation letter will be issued on receipt of full payment. Reservations are subject to availability and will be confirmed within one week from receipt of completed booking form and full payment.

Refunds (minus an administration charge of £65) will only be made if written notification is received by Saturday 12th December 2015. Thereafter no refunds will be made.

Travel Information

Euston House is located opposite Euston Station, and close to St. Pancras International and King's Cross Stations. All these stations are served by mainline and underground services.

Accommodation

Delegates to Euston House (part of Learning Tree International) are offered preferential rates at a range of nearby hotels. Please see ICIS website for further details and book direct via Insight using a downloadable form.

mpMRI = multiparametric MR

Registration Details

Registration Fees

ICIS members (includes coffee/tea & lunch): £295 per person Non-members (includes coffee/tea & lunch): £340 per person

How to Register

Register online here.

Or download form & post to: Louise Mustoe, ICIS Secretariat, 45 Queen Anne Street, London, W1G 9|F

Please complete all registration details and indicate payment option. Full payment must be received by Saturday 12th December 2015.

ICIS Membership

ICIS membership is open to all individuals with an interest in cancer imaging for only £80 per year. Join ICIS today and benefit from reduced registration fees at ICIS teaching courses. Other membership benefits include:

- Members' only area with posters & lectures presented at the Annual Teaching Course
- Members' forum where you can ask questions to our experts
- 15% discount on articleprocessing fees for our journal Cancer Imaging
- 20% discount from CRC Press
- Regular emailed newsletters featuring the latest Society news and journal updates.

Registration Form

Title	Forename		
Surname			
to the world			
Correspondence A	ddress		
Hospital			
Daytime Phone		Fax	
EIIIdil			
Payment Option	IS		
Cheque (UK only)	made 🗌	ICIS Member	£295
payable to 'ICIS'		ICIS Non-Member	£340
BACS		ICIS Membership	£80
		Total £	

BACS details

Account Name: International Cancer Imaging Society (ICIS)

Barclay Bank plc, London, W1A 3AL - Account Number: 90164879 - Sort Code: 20-69-15

IBAN: GB73 2069 1590 1648 79

SWIFT Code: BARCGB22

ICIS is a registered company: registered in England & Wales. Registered No. 3908709. Registered office: 41 Waddington Way, London, SE19 3UB. Registered as a charity No. 1082082.